

Revelation Board

User Manual

Rev.1.2 2016-04-28

Introduction

The Revelation board is an evaluation tool which is designed to help to start working with Riverdi TFT panels with FT8XX controllers. It can also be used as a platform to build your own application. Board is based on STM32F0 family MCU. There is also 8 Mb flash memory on board.





REVISION RECORD

REVNO.	REVDATE	CONTENTS	REMARKS
1.0	2015-01-30	Initial Release	
1.1	2015-02-10	Add development kit information	
1.2	2016-04-28	Add Ordering Information section	

CONTENTS

REVISION RECORD					
COI	CONTENTS				
1.	ORDERING INFORMATION	. 3			
2.	QUICK START	. 3			
3.	DEVELOPMENT KIT SET	. 3			
4.	BOARD DESCRIPTION	. 3			
2	2.1 TFT connection to MCU	. 4			
2	2.2 Board programming 4				
	2.3 Power supply and current measurement 4				
2	.4 User application	. 5			
5.	ELECTRICAL SCHEMATIC	. 7			
5.	LEGAL INFORMATION	. 8			

1. ORDERING INFORMATION

VERSION	DESCRIPTION
Revelation Board v A	Revelation Board dedicated for 2.83 ", 3.5 " and 4.3 " Riverdi TFT module
Revelation Board v B	Revelation Board dedicated for 5.0" and 7.0" Riverdi TFT module

2. QUICK START

Our Revelation Boards are preprogramed in factory, so to evaluate Riverdi TFT modules with FT8XX controllers, just follow these steps:

- 1. Connect TFT module via 20 pin 0.5mm FFC to CN8.
- 2. Connect micro USB 5V power supply to CN7.
- 3. Press S1 to choose size and type of evaluated TFT.

Visit <u>www.riverdi.com/revelation</u> to download more examples available on Revelation Board.

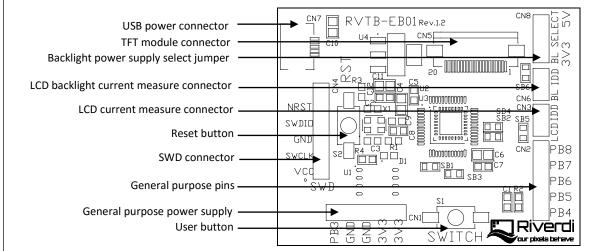
3. DEVELOPMENT KIT SET

- Revelation Board kit contains:
 - Revelation Board,
 - 20 pin, 0.5mm, 15 cm length FFC
 - 1.5 m Micro USB cable

4. BOARD DESCRIPTION

Revelation Board is designed using STM32FO family microcontroller. See STM32F031C6 or STM32F031K6 datasheet for more details. There is also 8 Mb flash memory available on board. This memory can be used to store user's extra graphics. Unused pins of MCU are available on pinheaders. Figure 1 shows Revelation Board significant parts.

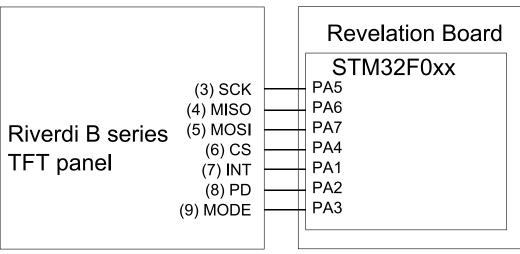






2.1 TFT connection to MCU

TFT module is connected to MCU using SPI interface (it is also possible to set I2C as a main interface, by changing SB1 – SB4 shorts). Figure 2 shows TFT connection diagram. For more information see Riverdi B-series TFT panels datasheet and STM32F031C6 datasheet.





2.2 Board programming

The Revelation Board is based on STM32F0 family MCU. Board can be programmed using STMicroelectronics ST-Link. There is SWD connector (6-pin male header) on board which pins are described on Table 1. ST-Link is not a part of Revelation Board.

Table 1. CN4 pinout

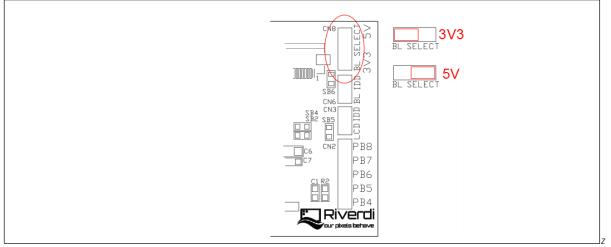
Pin number (CN4)	Pin name
1	VCC
2	SWCLK
3	GND
4	SWDIO
5	NRST
6	N/C

2.3 Power supply and current measurement

The Revelation Board is powered with 5V from micro USB plug. MCU power supply voltage is 3.3V from internal voltage regulator. User can choose LCD TFT inverter backlight power supply by selecting it on CN8 jumper (5V or 3.3V), see Figure 3. S2 button is a reset button connected to NRST pin of MCU.

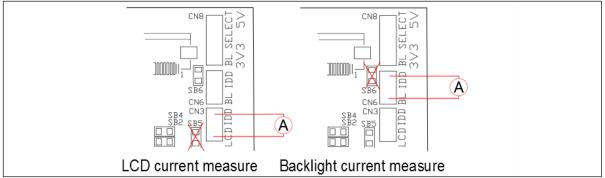






Board also allows to measure two current values. The LCD current measure (FT8XX current + LCD TFT current + Touch Panel (if mounted)) is available on CN3. The backlight current measure is available on CN6. Before measure LCD current you should unsolder SB5, and before measure backlight current you should unsolder SB6, see Figure 4.

Figure 4. Current measure method



2.4 User application

Revelation Board allows to build user own application on board. Unused pins of MCU are available on two 5 pin male headers CN1 and CN2. See Table 2 for pin description.

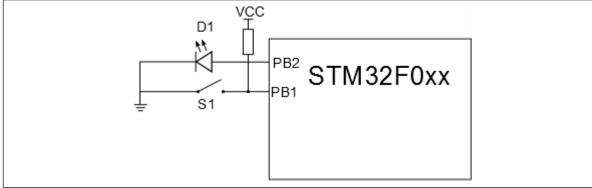
Table 2. CN1 and CN2 pinout

Pin number (CN1)	Pin name	Pin number (CN2)	Pin name
1	PB3 (SPI1_SCK)	1	PB4 (SPI1_MISO)
2	GND	2	PB5 (SPI1_MOSI)
3	GND	3	PB6 (I2C1_SCL, USART1_TX)
4	3.3 V	4	PB7 (I2C1_SDA, USART1_RX)
5	3.3 V	5	PB8 (I2C1_SCL)

There is one general purpose button S1 connected to PB1 and one red LED D1 connected to PB2, see Figure 5.



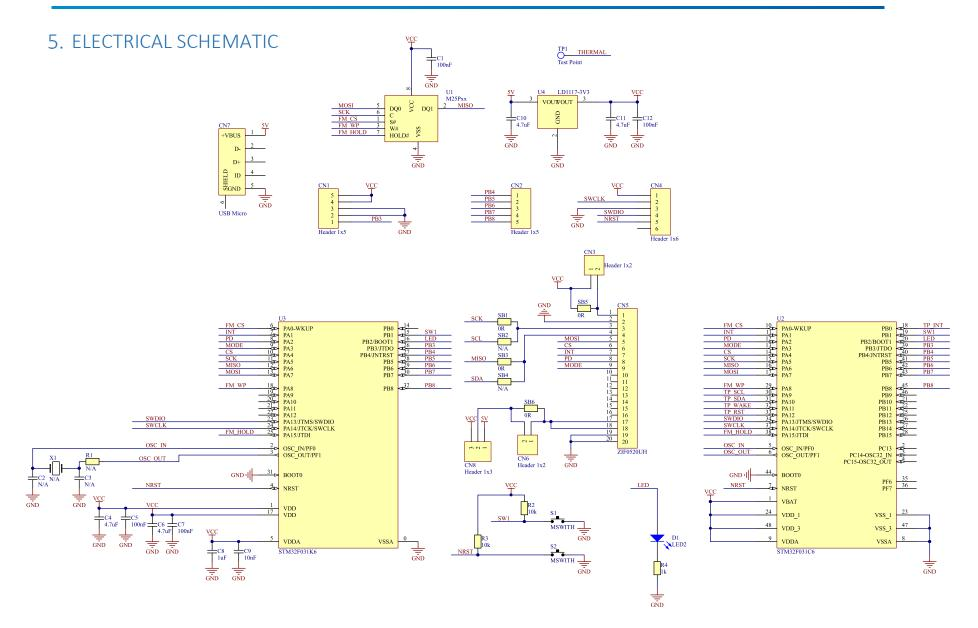




U1 is a 8 Mb flash memory. Connected to MCU via SPI interface. Flash memory is not required to use Riverdi FT8XX displays. It is an additional element which can be used in user application. For example to storage graphics elements.

.





www.riverdi.com



5. LEGAL INFORMATION

Riverdi makes no warranty, either expressed or implied with respect to any product, and specifically disclaims all other warranties, including, without limitation, warranties for merchantability, non-infringement and fitness for any particular purpose. Information about device are the property of Riverdi and may be the subject of patents pending or granted. It is not allowed to copy or disclosed this document without prior written permission.

Riverdi endeavors to ensure that the all contained information in this document are correct but does not accept liability for any error or omission. Riverdi products are in developing process and published information may be not up to date. Riverdi reserves the right to update and makes changes to Specifications or written material without prior notice at any time. It is important to check the current position with Riverdi.

Images and graphics used in this document are only for illustrative the purpose. All images and graphics are possible to be displayed on the range products of Riverdi, however the quality may vary. Riverdi is no liable to the buyer or to any third part for any indirect, incidental, special, consequential, punitive or exemplary damages (including without limitation lost profits, lost savings, or loss of business opportunity) relating to any product, service provided or to be provided by Riverdi, or the use or inability to use the same, even if Riverdi has been advised of the possibility of such damages.

Riverdi products are not fault tolerant nor designed, manufactured or intended for use or resale as on line control equipment in hazardous environments requiring fail – safe performance, such as in the operation of nuclear facilities, aircraft navigation or communication systems, air traffic control, direct life support machines or weapons systems in which the failure of the product could lead directly to death, personal injury or severe physical or environmental damage ('High Risk Activities'). Riverdi and its suppliers specifically disclaim any expressed or implied warranty of fitness for High Risk Activities. Using Riverdi products and devices in 'High Risk Activities' and in any other application is entirely at the buyer's risk, and the buyer agrees to defend, indemnify and hold harmless Riverdi from any and all damages, claims or expenses resulting from such use. No licenses are conveyed, implicitly or otherwise, under any Riverdi intellectual property rights.

